

22-23 Climate Survey for Campus-based Staff

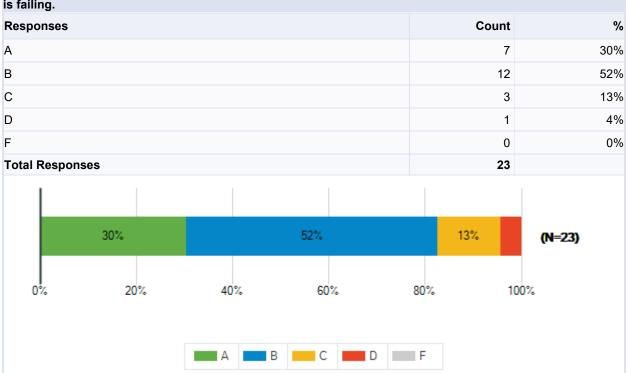
Survey Results

Tamarron Elementary

Lamar Consolidated ISD February 1 - 22, 2023



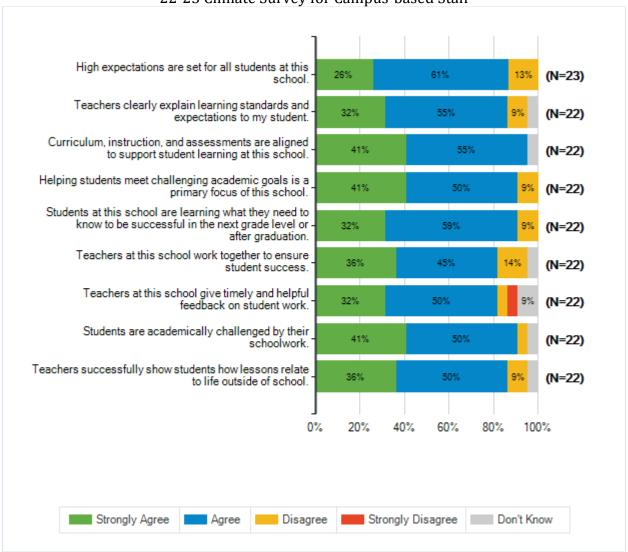
Students receive grades of A, B, C, D or F to report the quality of their work. What grade would you give the overall quality of the education at your school? On this scale, A represents outstanding, C is average and F is failing.



How strongly do you agree or disagree with each of the following statements?

Below are statements about the quality of education your students receive at this school. As you respond, please think about your experiences this school year.

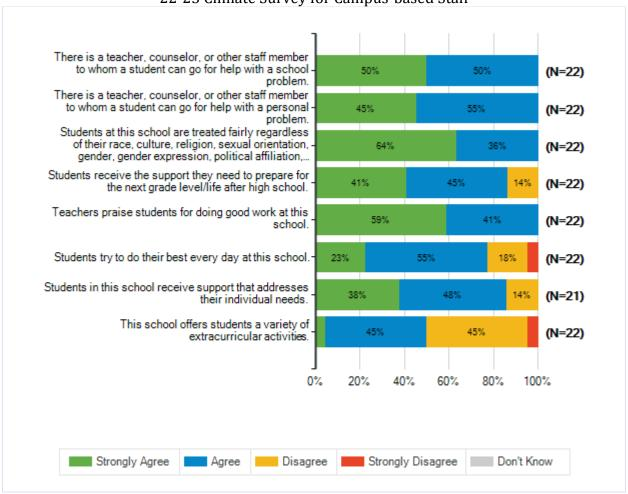
		Strongly Agree	Agree	Disagree	Strongly Disagree	Don't Know	Total Responses
	High expectations are set for	6	14	3	0	0	
(a)	all students at this school.	26%	61%	13%	0%	0%	23
	Teachers clearly explain	7	12	2	0	1	
(b)	learning standards and expectations to my student.	32%	55%	9%	0%	5%	22
	Curriculum, instruction, and assessments are aligned to	9	12	0	0	1	
(c)	support student learning at this school.	41%	55%	0%	0%	5%	22
	Helping students meet	9	11	2	0	0	
(d)	challenging academic goals is a primary focus of this school.	41%	50%	9%	0%	0%	22
	Students at this school are learning what they need to	7	13	2	0	0	
(e)	know to be successful in the next grade level or after graduation.	32%	59%	9%	0%	0%	22
	Teachers at this school work	8	10	3	0	1	
(f)	together to ensure student success.	36%	45%	14%	0%	5%	22
	Teachers at this school give	7	11	1	1	2	
(g)	timely and helpful feedback on student work.	32%	50%	5%	5%	9%	22
	Students are academically	9	11	1	0	1	
(h)	challenged by their schoolwork.	41%	50%	5%	0%	5%	22
	Teachers successfully show	8	11	2	0	1	
(i)	students how lessons relate to life outside of school.	36%	50%	9%	0%	5%	22



How strongly do you agree or disagree with each of the following statements?

Below are statements about the support students receive at school. As you respond, please think about your experiences this school year.

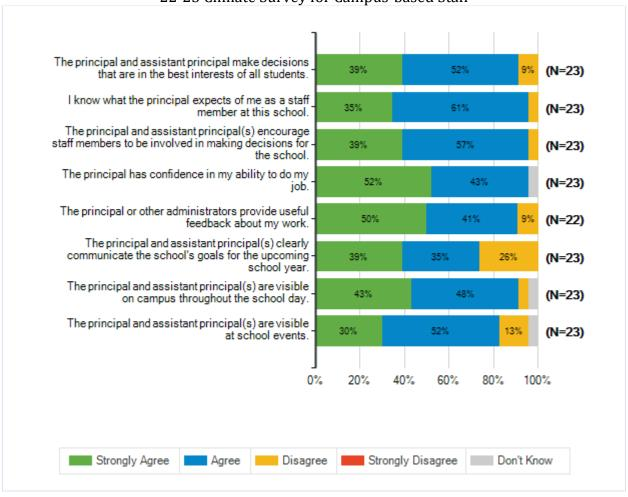
		Strongly Agree	Agree	Disagree	Strongly Disagree	Don't Know	Total Responses
	There is a teacher, counselor, or other staff member to	11	11	0	0	0	
(a)	whom a student can go for help with a school problem.	50%	50%	0%	0%	0%	22
	There is a teacher, counselor, or other staff member to	10	12	0	0	0	
(b)	whom a student can go for help with a personal problem.	45%	55%	0%	0%	0%	22
	Students at this school are treated fairly regardless of their race, culture, religion, sexual orientation, gender, gender expression, political affiliation, physical appearance or ability.	14	8	0	0	0	
(c)		64%	36%	0%	0%	0%	22
	Students receive the support they need to prepare for the	9	10	3	0	0	
(d)	next grade level/life after high school.	41%	45%	14%	0%	0%	22
	Teachers praise students for	13	9	0	0	0	
(e)	doing good work at this school.	59%	41%	0%	0%	0%	22
	Students that do their heat	5	12	4	1	0	
(f)	Students try to do their best every day at this school.	23%	55%	18%	5%	0%	22
	Students in this school	8	10	3	0	0	
(g)) receive support that addresses their individual needs.	38%	48%	14%	0%	0%	21
	This school offers students a	1	10	10	1	0	
(h)	variety of extracurricular activities.	5%	45%	45%	5%	0%	22

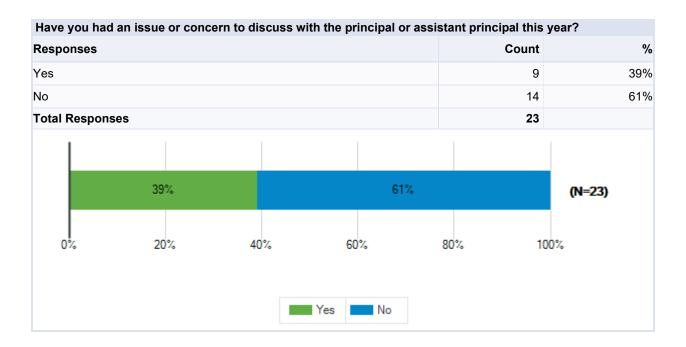


How strongly do you agree or disagree with each of the following statements?

Below are statements related to your school's leadership. As you respond, please think about your experiences this school year.

exp	periences this school year.						
		Strongly Agree	Agree	Disagree	Strongly Disagree	Don't Know	Total Responses
	The principal and assistant principal make decisions that	9	12	2	0	0	
(a)	are in the best interests of all students.	39%	52%	9%	0%	0%	23
	I know what the principal	8	14	1	0	0	
(b)	expects of me as a staff member at this school.	35%	61%	4%	0%	0%	23
	The principal and assistant principal(s) encourage staff	9	13	1	0	0	
(c)	members to be involved in making decisions for the school.	39%	57%	4%	0%	0%	23
	The principal has confidence	12	10	0	0	1	
(d)	in my ability to do my job.	52%	43%	0%	0%	4%	23
	The principal or other	11	9	2	0	0	
(e)	administrators provide useful feedback about my work.	50%	41%	9%	0%	0%	22
	The principal and assistant principal(s) clearly	9	8	6	0	0	
(f)	communicate the school's goals for the upcoming school year.	39%	35%	26%	0%	0%	23
	The principal and assistant	10	11	1	0	1	
(g)	principal(s) are visible on campus throughout the school day.	43%	48%	4%	0%	4%	23
	The principal and assistant	7	12	3	0	1	
(h)	principal(s) are visible at school events.	30%	52%	13%	0%	4%	23

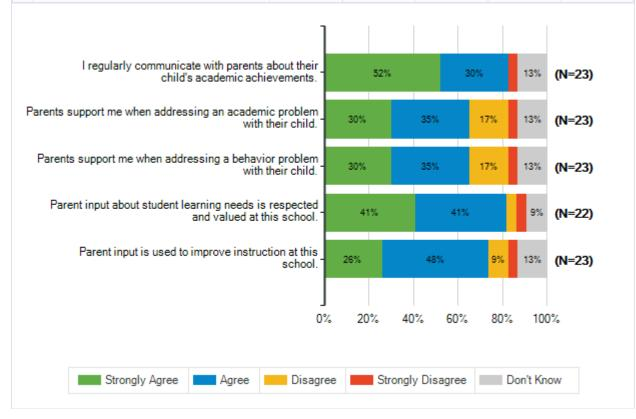




	Strongly					Lotal
	Agree	Agree	Disagree	Strongly Disagree	Don't Know	Total Responses
he or she was available to	3	6	0	0	0	
alk to you.	33%	67%	0%	0%	0%	9
he or she was courteous	4	5	0	0	0	
and listened to your concerns.	44%	56%	0%	0%	0%	9
he or she responded to	4	5	0	0	0	
our concerns in a professional manner.	44%	56%	0%	0%	0%	9
	3	2	4	0	0	
ne or sne resolved your concerns.	33%	22%	44%	0%	0%	9
he or she wa	as available to	talk to you	33%	67%	((N=9)
no or one nad court	Sout and not	concerns.	44%	5	6%	(N=9)
he or she respon	oncerns in a onal manner.	44%	50	6%	(N=9)	
he or she	e resolved yo	ur concerns	33%	22%	44%	(N=9)
		ر 0%	20%	40% 60%	80% 100%	
	he or she was courteous and listened to your concerns he or she responded to rour concerns in a professional manner he or she resolved your concerns he or she was court he or she was court he or she respon	he or she was courteous and listened to your concerns. he or she responded to cour concerns in a professional manner. he or she resolved your concerns. he or she resolved your concerns. he or she resolved your concerns. he or she was available to he or she was courteous and listed he or she responded to your concerns.	he or she was courteous and listened to your concerns. he or she responded to your concerns in a professional manner. he or she resolved your concerns. he or she resolved your concerns. he or she was available to talk to you. he or she was courteous and listened to your concerns. he or she responded to your concerns in a professional manner. he or she resolved your concerns in a professional manner.	he or she was courteous and listened to your concerns. he or she responded to your concerns in a professional manner. he or she resolved your concerns. he or she resolved your concerns. he or she was available to talk to you. he or she was courteous and listened to your concerns. he or she responded to your concerns in a professional manner. he or she responded to your concerns in a professional manner.	he or she was courteous and listened to your concerns. he or she responded to your concerns in a professional manner. he or she resolved your concerns. he or she was available to talk to you. he or she was courteous and listened to your concerns. he or she responded to your concerns in a professional manner. he or she responded to your concerns in a professional manner.	he or she was courteous and listened to your concerns he or she responded to your concerns in a professional manner. he or she resolved your concerns. 3 2 4 0 0 0 he or she resolved your concerns. 3 2 4 0 0 0 he or she resolved your concerns. he or she was available to talk to you. he or she was courteous and listened to your concerns. he or she responded to your concerns in a professional manner. he or she responded to your concerns. he or she responded to your concerns.

How strongly do you agree or disagree with each of the following statements? Below are statements related to family engagement. As you respond, please think about your experiences this school year.

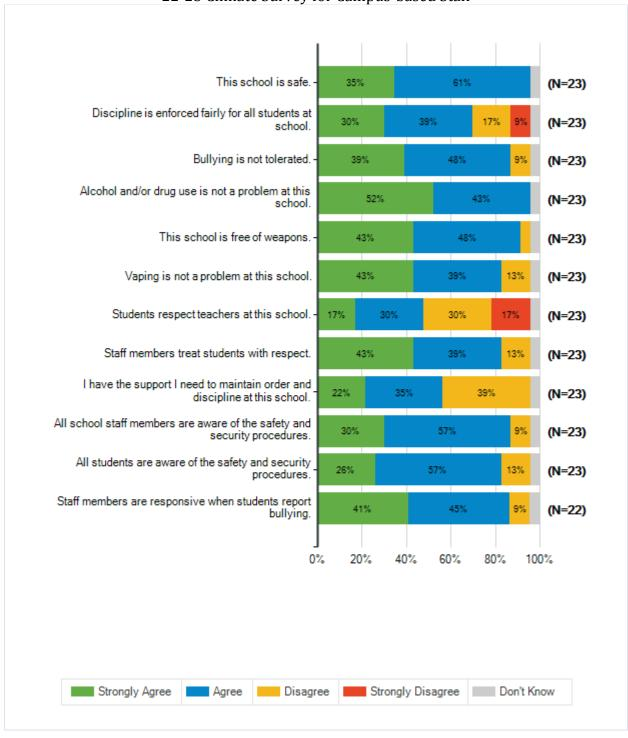
		Strongly Agree	Agree	Disagree	Strongly Disagree	Don't Know	Total Responses
	I regularly communicate with	12	7	0	1	3	
(a)	parents about their child's academic achievements.	52%	30%	0%	4%	13%	23
	Parents support me when	7	8	4	1	3	
(b)) addressing an academic problem with their child.	30%	35%	17%	4%	13%	23
	Parents support me when c) addressing a behavior problem with their child.	7	8	4	1	3	
(c)		30%	35%	17%	4%	13%	23
	Parent input about student	9	9	1	1	2	
(d)	learning needs is respected and valued at this school.	41%	41%	5%	5%	9%	22
	Parent input is used to	6	11	2	1	3	
(e)	e) improve instruction at this school.	26%	48%	9%	4%	13%	23



How strongly do you agree or disagree with each of the following statements?

Below are statements related to safety and behavior. As you respond, please think about your experiences this school year.

this	s school year.				•	_	
		Strongly Agree	Agree	Disagree	Strongly Disagree	Don't Know	Total Responses
		8	14	0	0	1	
(a)	This school is safe.	35%	61%	0%	0%	4%	23
	Discipline is enforced fairly for	7	9	4	2	1	
(b)	all students at school.	30%	39%	17%	9%	4%	23
		9	11	2	0	1	
(c)	Bullying is not tolerated.	39%	48%	9%	0%	4%	23
	Alcohol and/or drug use is not	12	10	0	0	1	
(d)	Alcohol and/or drug use is not a problem at this school.	52%	43%	0%	0%	4%	23
	This school is free of	10	11	1	0	1	
(e)	weapons.	43%	48%	4%	0%	4%	23
	Vaping is not a problem at	10	9	3	0	1	
(f)	this school.	43%	39%	13%	0%	4%	23
	Students respect to sehere at	4	7	7	4	1	
(g)	Students respect teachers at this school.	17%	30%	30%	17%	4%	23
	Staff members treat students	10	9	3	0	1	
(h)	with respect.	43%	39%	13%	0%	4%	23
	I have the support I need to	5	8	9	0	1	
(i)	maintain order and discipline at this school.	22%	35%	39%	0%	4%	23
	All school staff members are	7	13	2	0	1	
(j)	aware of the safety and security procedures.	30%	57%	9%	0%	4%	23
	All students are aware of the	6	13	3	0	1	
(k)	safety and security procedures.	26%	57%	13%	0%	4%	23
	Staff members are	9	10	2	0	1	
(I)	responsive when students report bullying.	41%	45%	9%	0%	5%	22



How strongly do you agree or disagree with each of the following statements? Below are statements about how your school operates. As you respond, please think about your experiences this school year. **Strongly** Strongly Total **Agree** Disagree **Don't Know** Disagree **Agree** Responses 11 0 11 0 1 (a) My instructional materials are in good condition. 23 48% 48% 0% 0% 4% I have the materials I need — 8 11 3 0 1 (b) such as textbooks, computers 23 and visual aids — to 35% 13% 0% 4% 48% effectively teach my classes. 9 11 3 0 0 23 (c) My school is kept clean. 39% 0% 48% 13% 0% This school is well-10 12 0 0 maintained, with working air (d) conditioning and heat, 23 52% 0% 0% 43% 4% adequate lighting, and wellkept grounds. My instructional materials are in good condition. -48% 48% (N=23)I have the materials I need - such as textbooks. computers and visual aids - to effectively teach my 35% (N=23)My school is kept clean. -39% 48% (N=23)This school is well-maintained, with working air conditioning and heat, adequate lighting, and-43% (N=23)well-kept grounds. 0% 20% 40% 60% 80% 100% Agree Strongly Agree Disagree Strongly Disagree Don't Know

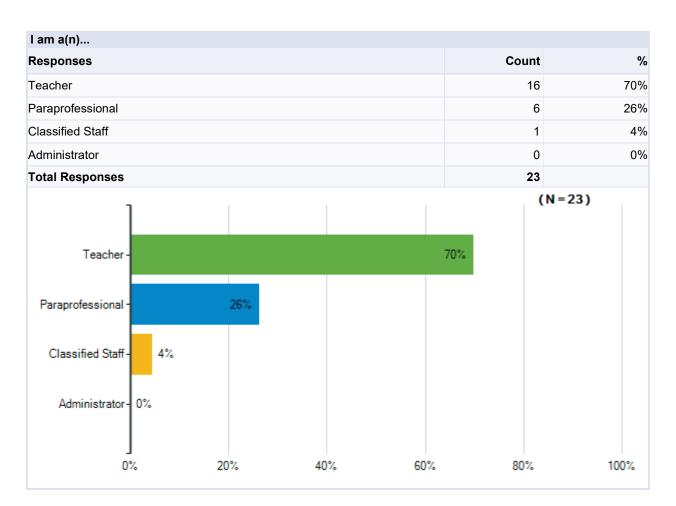
How strongly do you agree or disagree with each of the following statements? Below are statements related to faculty relations and support. As you respond, please think about your experiences this school year. **Strongly** Strongly Total Agree Disagree **Don't Know** Disagree **Agree** Responses 10 12 0 0 Collaboration is encouraged (a) among teachers and staff at 23 43% 52% 4% 0% 0% this school. 2 I feel respected and 10 10 0 1 (b) supported by the principal 23 and other administrators at 43% 43% 9% 0% 4% this school. 11 9 2 0 1 I feel respected and (c) supported by other teachers 23 48% 4% 39% 9% 0% at this school. 12 0 1 (d) I enjoy working at this school. 23 35% 52% 9% 0% 4% Collaboration is encouraged among teachers and staff 43% 52% (N=23)at this school. I feel respected and supported by the principal and 43% 43% (N=23)other administrators at this school. I feel respected and supported by other teachers at 48% (N=23)this school. I enjoy working at this school. 35% 52% (N=23)0% 20% 40% 60% 80% 100% Strongly Agree Agree Disagree Strongly Disagree Don't Know

How strongly do you agree or disagree with each of the following statements? Below are additional statements about staff support. As you respond, please think about your experiences this school year. **Strongly** Strongly **Total Agree** Disagree **Don't Know Agree** Disagree Responses 0 There is someone I can go to 10 13 0 0 (a) in my department/school to help me with a school 23 43% 57% 0% 0% 0% problem. 0 3 15 There is someone I can go to (b) in my school/district to help 23 17% 4% 0% 13% 65% me with a personal problem. 14 3 0 0 My principal/direct supervisor (c) interacts with me on a regular 26% 23 0% 61% 13% 0% basis. 6 16 0 1 (d) My principal/direct supervisor is available when needed. 23 26% 70% 0% 0% 4% 0 10 13 0 0 (e) I ask for help when I need it. 23 43% 57% 0% 0% 0% There is someone I can go to in my department/school 43% 57% (N=23)to help me with a school problem. There is someone I can go to in my school/district to 17% 65% 13% (N=23)help me with a personal problem. My principal/direct supervisor interacts with me on a 26% 61% (N=23)regular basis. My principal/direct supervisor is available when 26% 70% (N=23)needed. I ask for help when I need it. -43% 57% (N=23)20% 0% 40% 60% 80% 100% Strongly Disagree Strongly Agree Agree Disagree Don't Know

How strongly do you agree or disagree with each of the following statements? Below are additional statements about the professional development you have received throughout your time with Lamar CISD. **Strongly** Strongly Total **Agree** Disagree **Don't Know** Disagree **Agree** Responses 8 10 0 1 LCISD offers quality (a) professional development 23 35% 43% 17% 0% 4% opportunities. I have been provided with professional development 10 1 0 1 11 (b) opportunities and/or training to meet the current 23 48% 43% 4% 0% 4% requirements and expectations of my job. 0 0 10 12 1 I feel prepared to meet the 23 needs of my students. 43% 0% 0% 4% 52% 8 11 3 0 I am provided resources to (d) meet the needs of my 23 35% 48% 13% 0% 4% students. LCISD offers quality professional development 35% 43% (N=23)opportunities. I have been provided with professional development opportunities and/or training to meet the current-48% 43% (N=23)requirements and expectations of my job. I feel prepared to meet the needs of my students. -43% 52% (N=23)I am provided resources to meet the needs of my 48% 35% 13% (N=23)students. 0% 20% 40% 60% 80% 100% Strongly Agree Disagree Strongly Disagree Don't Know Agree

Overall Perceptions of Equity Thinking about Lamar CISD, how strongly do you agree or disagree with each of the following statements? Strongly Strongly **Total** Agree Disagree **Don't Know** Agree Disagree Responses 2 10 10 1 0 All students have equitable (a) access and opportunity to 23 43% 4% 43% 0% 9% succeed. 7 2 10 0 4 The district distributes (b) resources equitably to all 23 30% 43% 9% 0% 17% schools in the district. The district equitably 10 12 0 0 1 represents students and (c) families of diverse 23 43% 52% 0% 0% 4% backgrounds. 10 12 0 0 1 (d) The district treats students equitably. 23 43% 52% 0% 0% 4% 0 2 9 11 1 Curriculum materials are 23 culturally diverse. 39% 48% 4% 0% 9% All students have equitable access and opportunity to 43% 43% (N=23)succeed. The district distributes resources equitably to all 30% (N=23)schools in the district. The district equitably represents students and 43% 52% (N=23)families of diverse backgrounds. The district treats students equitably. -43% 52% (N=23)Curriculum materials are culturally diverse. -39% 48% (N=23)0% 20% 40% 60% 80% 100% Strongly Agree Agree Disagree Strongly Disagree

Culture and Climate Thinking about your school, how strongly do you agree or disagree with each of the following statements? Strongly Strongly Total Agree Disagree **Don't Know** Agree Disagree Responses School leaders and staff at 0 0 11 11 1 (a) my student's school are welcoming to families of all 23 48% 48% 0% 0% 4% cultures. School leaders and staff at 0 0 11 11 1 my student's school are 23 welcoming to families of all 48% 48% 0% 0% 4% economic backgrounds. School leaders and staff at 11 11 0 0 1 my student's school are welcoming to families of all 23 0% 0% 4% 48% 48% races/ethnicities. School leaders and staff at 11 0 0 1 11 my student's school are 23 welcoming to families of all 48% 48% 0% 0% 4% religions. School leaders and staff at 11 11 0 0 1 my student's school are (e) welcoming to families who 23 48% 48% 0% 0% 4% speak languages other than English. School leaders and staff at my student's school are 48% 48% (N=23)welcoming to families of all cultures. School leaders and staff at my student's school are 48% 48% (N=23)welcoming to families of all economic backgrounds. School leaders and staff at my student's school are 48% (N=23)welcoming to families of all races/ethnicities. School leaders and staff at my student's school are 48% 48% (N=23)welcoming to families of all religions. School leaders and staff at my student's school are welcoming to families who speak languages other than -48% 48% (N=23)English. 0% 20% 40% 60% 80% 100% Strongly Agree Agree Disagree Strongly Disagree Don't Know

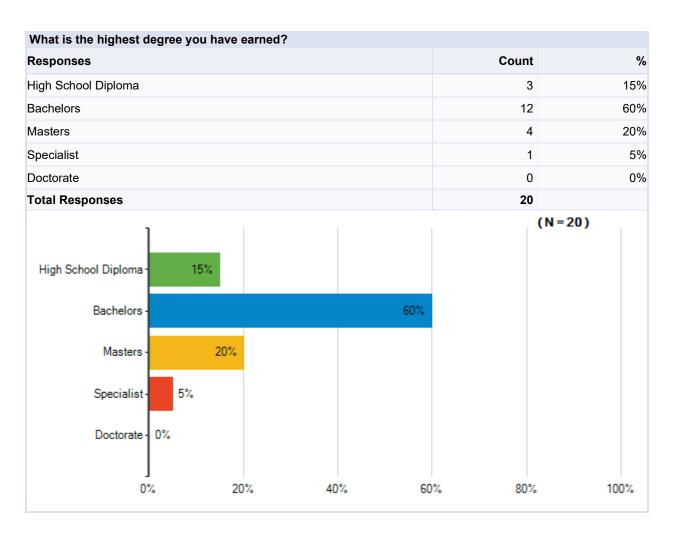


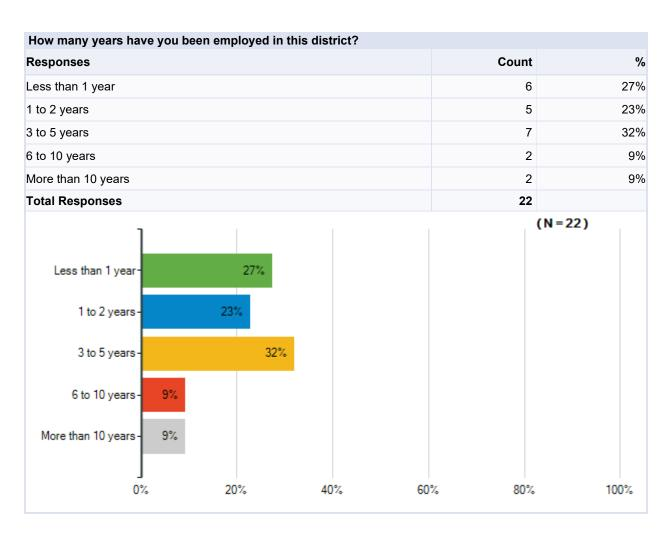
Responses			Count	%
Pre-Kindergarten			3	25%
Kindergarten			3	25%
Grade 1			4	33%
Grade 2			5	42%
Grade 3			4	33%
Grade 4			2	17%
Grade 5			3	25%
Grade 6			0	0%
Grade 7			0	0%
Grade 8			0	0%
Grade 9			0	0%
Grade 10			0	0%
Grade 11			0	0%
Grade 12			0	0%
Total Unique Responses			12	
Total Responses			24	
Pre-Kindergarten - Kindergarten - Grade 1 - Grade 2 - Grade 3 - Grade 4 - Grade 5 - Grade 6 - 0% Grade 7 - 0% Grade 8 - 0% Grade 9 - 0% Grade 10 - 0% Grade 11 - 0%	25% 25% 33% 33% 17%	42%	(N	=12)
Grade 12 - 0%				
a.aaa .2] a.a				

Note: Multiple answers per participant possible. Percentages added may exceed 100 since a participant may select more than one answer for this question.

Responses					Count	%
Language Arts					8	62%
Mathematics					7	54%
Science					8	62%
Social Studies					7	54%
Foreign Languages					0	0%
Art, Music, Other Performing Arts					0	0%
Special Education					1	8%
English Language Learners					3	23%
Physical Education					0	0%
Career/Vocational					0	0%
Not Applicable					0	0%
Other (Please specify)					1	8%
Total Unique Responses					13	070
Total Responses					35	
					(N=1	3)
Language Arts -				62%		,
Mathematics -			5/	1%		
Science -				62%		
Social Studies			5/	1%		
Foreign Languages -	0%		5-	1/0		
Art, Music, Other Performing Arts -						
Special Education						
English Language Learners -		23%				
Physical Education -		2576				
Career/Vocational -						
Not Applicable						
Other (Please specify)						
Outor (Freday appearly)	0.0					

Note: Multiple answers per participant possible. Percentages added may exceed 100 since a participant may select more than one answer for this question.





Responses				Count	%
Asian				0	0%
Native Hawaiian or Pacific Islander				0	0%
Black or African American				2	10%
Multi-Racial				1	5%
Hispanic or Latino				4	20%
White				12	60%
American Indian and Alaska Native				1	5%
Total Responses				20	
Asian - Native Hawaiian or Pacific Islander - Black or African American- Multi-Racial - Hispanic or Latino-	0% 10% 5%	0%	60%		
American Indian and Alaska Native	5%		00%		

0%

20%

40%

80%

100%

60%